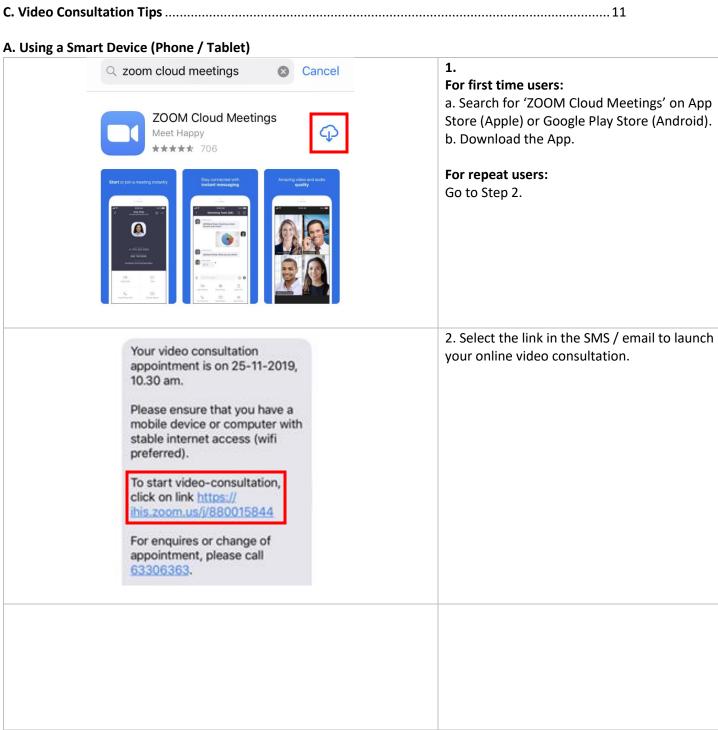


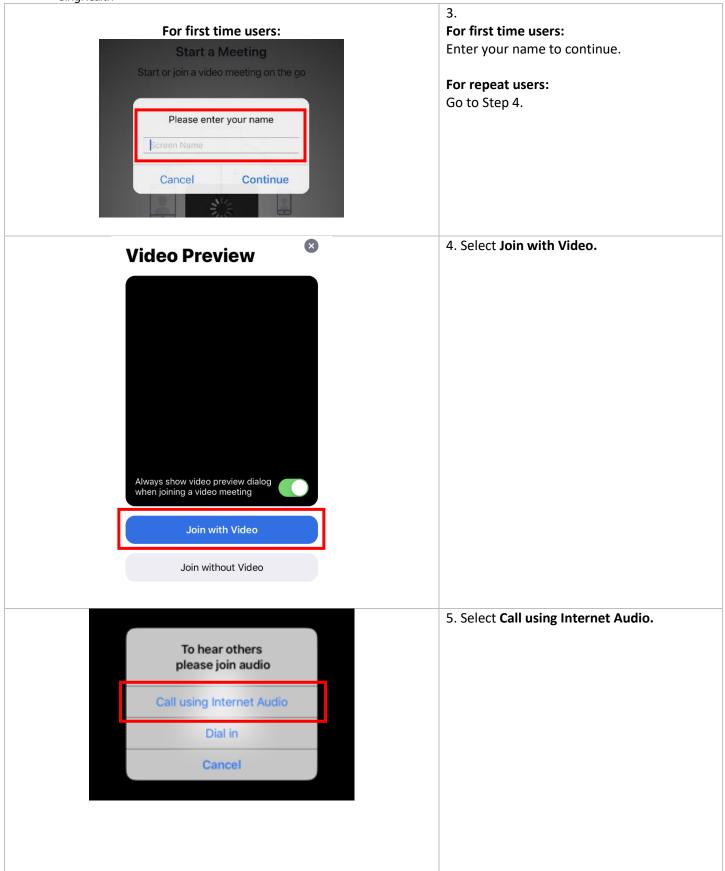
National Neuroscience Institute (NNI) Video Consultation (VC) User Guide

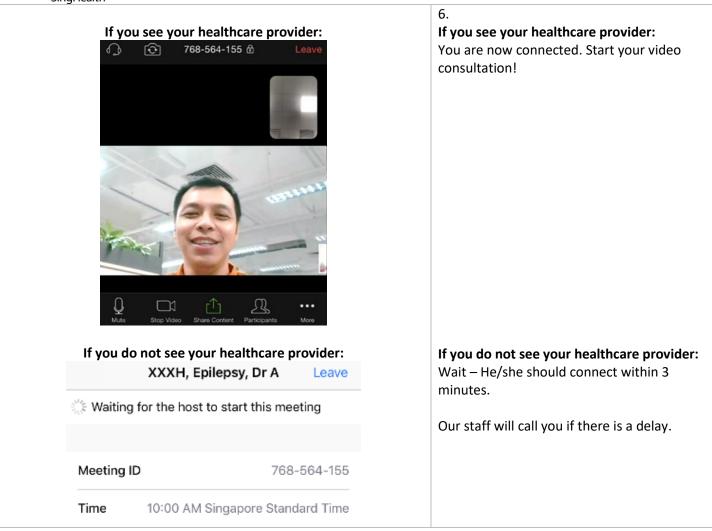
~	 	
C		

A. Using a Smart Device (Phone / Tablet)	1
Sharing a Document / Photo on your Smart Device	4
B. Using a Computer / Laptop	
Sharing a Document / Photo on your Computer / Laptop	9
C. Video Consultation Tips	11









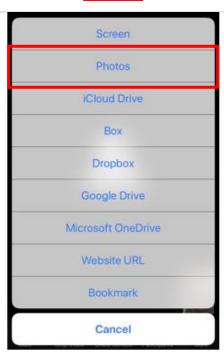
If you need help connecting or are unable to attend the video consultation, contact the NNI Neuroscience Clinic at 6330 6363.



Sharing a Document / Photo on your Smart Device



1. If you are asked to share a document / photo, select **Share Content.**



2. Select the folder where the document / photo is stored.

For example, if the photo is stored in 'Photos', select **Photos.** You will be redirected to your Gallery.



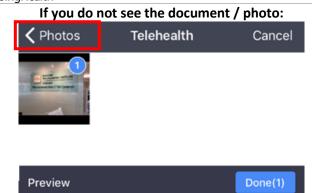
Preview Done(1)

3.


If you see the document / photo:

- a. Select the document / photo to upload (Red Box).
- b. Select Done (Green Box).






If you do not see the document / photo: The document / photo may be saved in a different location. Select the back arrow and go back to Step 2.



4. You have successfully shared the document / photo if it appears on the Zoom app.



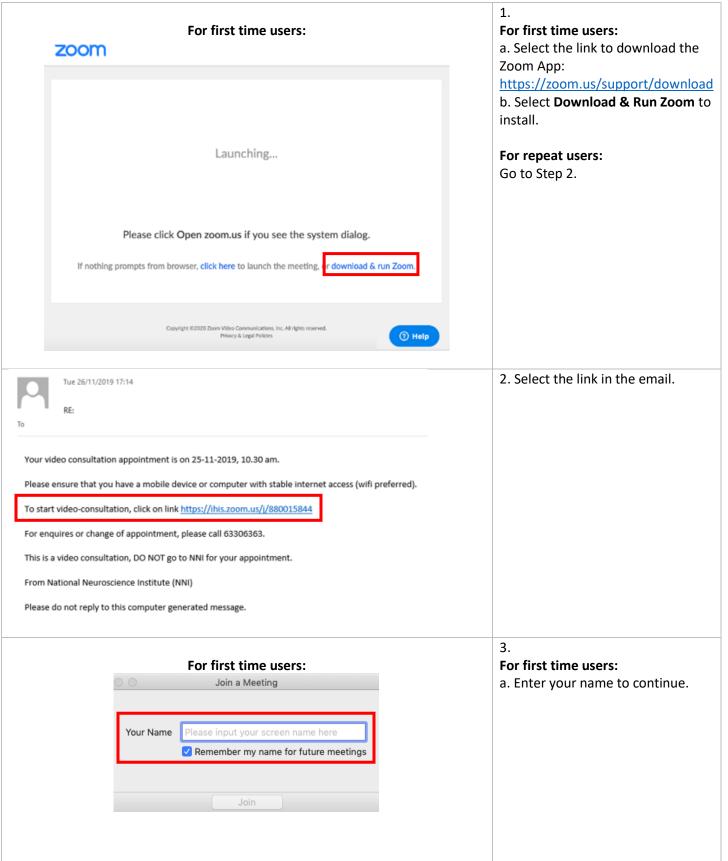
SingHealth



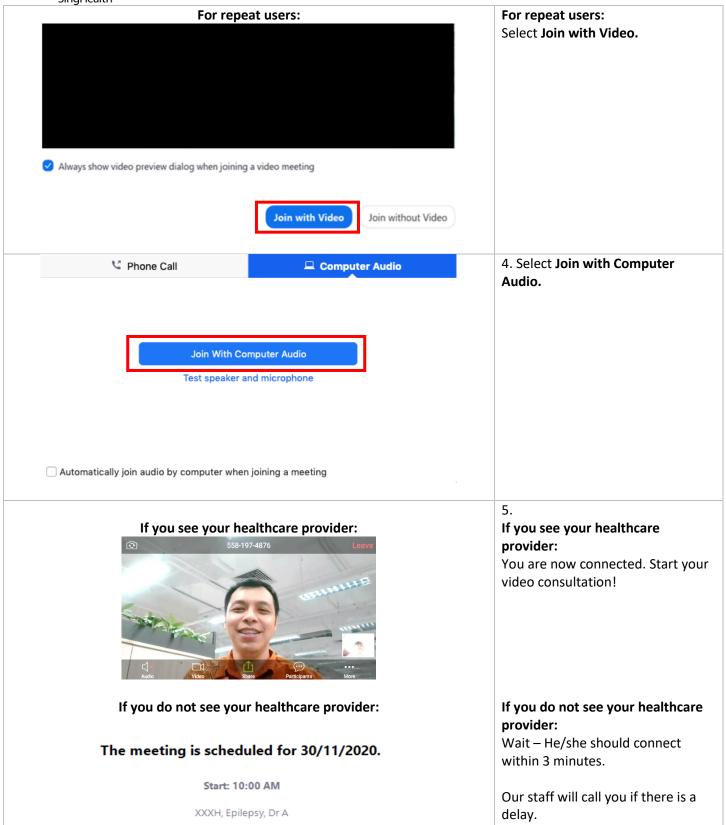
5. When asked to stop sharing, select **Stop Share**. You will see your healthcare provider as in Step 1.



B. Using a Computer / Laptop



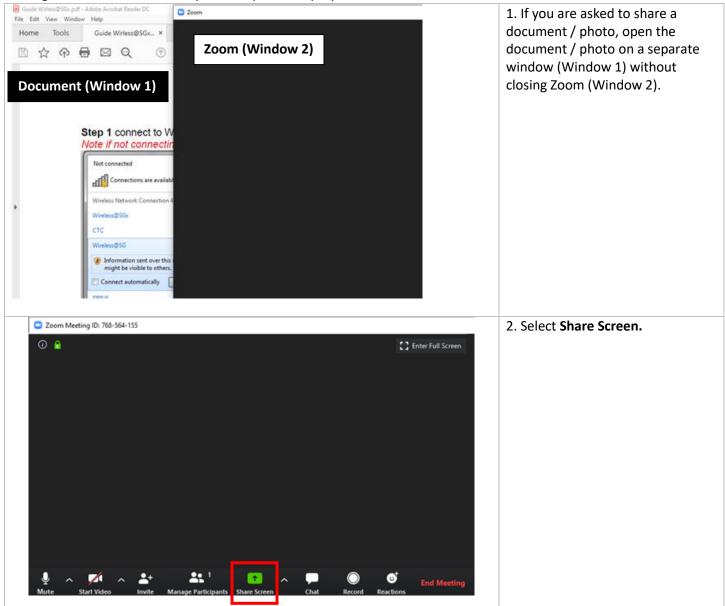




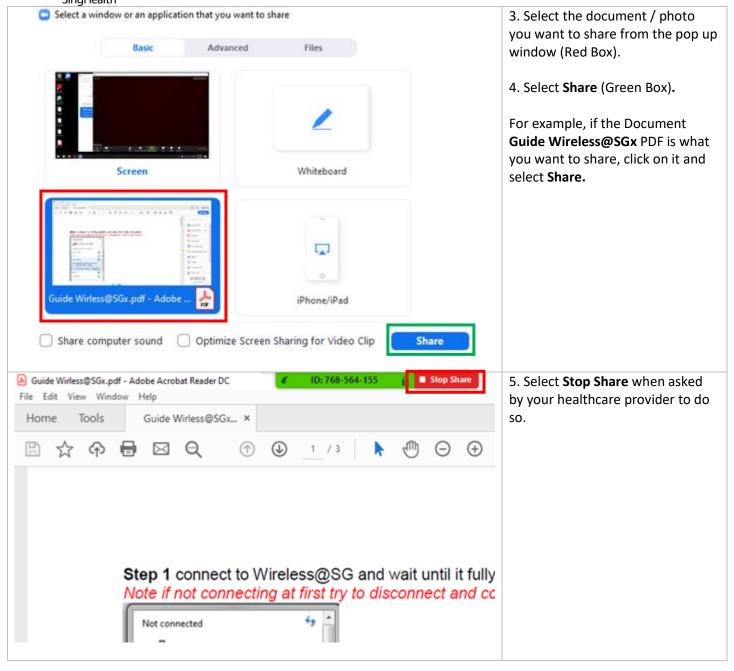
If you need help connecting or are unable to attend the video consultation, contact the NNI Neuroscience Clinic at 6330 6363.



Sharing a Document / Photo on your Computer / Laptop



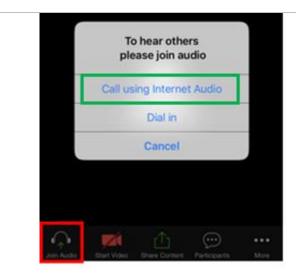
National Neuroscience Institute SingHealth





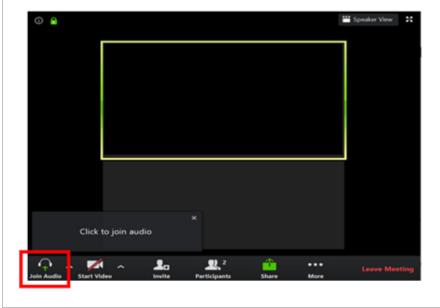
C. Video Consultation Tips

- 1. Go to a quiet and well-lit room.
- 2. Use a headphone or earpiece with a microphone.
- 3. Place your phone / tablet on a stand to keep your hands free.
- 4. Link to a stable WiFi connection.
- 5. Check your device battery life and charge if needed.
- 6. Do not type on your keyboard if you are using a computer / laptop.
- 7. If you are disconnected from the video consultation, wait for our staff to call you.
- 8. If you cannot hear clearly,
 - Increase the volume of your device.
 - Check that your audio is not muted.
 - Check that you have selected:



For Phone / Tablet

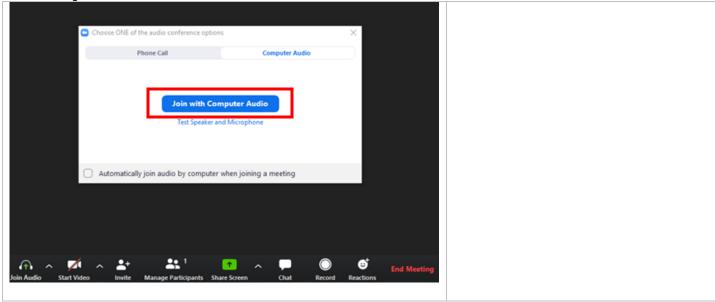
- 1. Join Audio (Red box).
- 2. Call using Internet Audio (Green Box).



For Computer / Laptop

- 1. Join Audio
- 2. A new window will open. Select **Join** with Computer Audio





If you need help connecting or are unable to attend the video consultation, contact the NNI Neuroscience Clinic at 6330 6363.